Matsue Horan-enya Memorial Hall

Horan-enya

This ceremonial boat festival that's been held for over 400 years is conducted with the purpose of praying for a good harvest. At this dicennial event, roughly 100 boats come together to make up 1 splendid precession.



Exhibition Room

Here you can learn about the origins and history of Horan-enya.



Theater Room

The next Horan-enva

will take place in 2029

Here previous celebrations of Horan-enya are displayed.

Kaidenma Boat Exhibition

Here there is a half scale model of the boats used in the ritual on exhibition.



Hours

9:00-17:00 *Admission is until 16:30

•Cafe Kiharu 9:30-17:00 *16:30 Last orders

•Museum Shop Enishizuku 9:30-17:00

Closed

Mondays*, 29 Dec -1 Jan

*Excluding public holidays:

the museum will close on the following business day instead.

Admission Fee

Matsue History Museum

(All areas of this facility are free to enter except for the exhibition room.)

Regular Exhibition: Adults = 700 yen

Elementary and Junior High School students

=350 yen

Special Exhibition: The admission fee will differ depending on the exhibition.

Matsue Horan-enya Memorial Hall Adults = 270 yen

Elementary and Junior High School students

= 140 ven

*Guests that attend an exhibition at Matsue History Museum have free entry into the Matsue Horan-enya Memorial Hall on that same day.

City Bus

 Gurutto Matsue Lakeline
13 min. from JR Matsue Station to Otemae Horikawa Yuransen / Rekishikan-mae +3 min. walk

Bus Route

9 min. from JR Matsue Station to Kenmin kaikan-mae + 5 min. walk





Matsue History Museum

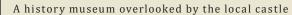
279, Tonomachi, Matsue-shi, Shimane TEL 0852-32-1607 FAX 0852-32-1611 https://matsu-reki.jp/

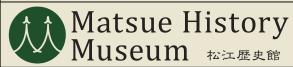
Matsue Horan-enya Memorial Hall


250, Tonomachi, Matsue, Shimane https://matsu-reki.jp/ho-ranenya/















Enjoy watching the origin story of the castle town via CG and a live-action reenactment



and the frightening folktales of Matsue that Lafcadio Hearn loved.



Learn about the past and present of the castle town with models and maps



Become familiar with the scenery Learn about the lives of the common people with paper cutouts.

Important Artificats and Stored Items



clan, the rulers of the Matsue Domain,





Special Exhibition Room

Here we hold special exhibitions at which you can learn deeply about the history and culture of Matsue.







Cafe Kiharu Here we serve both matcha green tea and wagashi (Japanese confectioneries).



Museum Shop Enishizuku

Here you can purchase books on the history of Matsue, souvineers, and other goods.

High Ranking Samurai

Official's Rowhouse

This rowhouse that belonged

to the Matsue domain serving

Asahi family has since been

Exhibition Room for

Here you can try beating a

Customary Items



Tea Room

Here one can see Matsue's oldest tea room, which has since been restored.



Lecture Room

Here we have lectures and hold



large Taiko drum. Lounge Area

This is a space outfitted with tatami where one can leisurely enjoy the scenery of a Japanese garden with a view of Matsue



This entrance hall is outfitted with tatami. Here, guests proceed to the reception counter once leaving their shoes in a locker.





restored.

Castle.